



OVERDRIVE





DOOR TYPES: light commercial rolling garage doors DOOR SIZE: up to 25m²
DOOR TYPES: light commercial windlocked rolling garage doors DOOR SIZE: up to 18 m²

Key Benefits

Security+2.0

Transmitters communicate on multiple frequencies with encrypted rolling code. This ensures the strongest frequency is selected every time, virtually eliminating interference while providing the highest level of security.

Up to 75% less energy*

Advanced technology uses less than 1 watt of power whilst in standby mode, meeting the world's toughest energy standards.

Quiet and Powerful Motor

The powerful and fast DC motor is quiet and built to last with the strength to open any branded domestic door.

Adaptive Technology

Automatic power adjustment and electronic mapping of the door means the OverDrive adapts to the change in door spring and hinge operation that naturally occurs with varying weather conditions and age.

Improved Transmitter Range

Tested against other products, these transmitters have up to 18% better range which means you can start opening your garage door sooner.

Soft Start / Stop Function

Designed to ensure smooth and quiet door operation.

Works even when the power is out

Evercharge® Battery backup system ensures you can always operate your door even when there has been a power failure.

2 Year Warranty

Backed by a 2 year / 5,000 cycle warranty** (including wind lock applications) we stand behind our products with an after sales support team that we believe are the best in the industry.

COMPLIANT TO AUSTRALIAN AND NEW ZEALAND STANDARDS

Standard Merlin Safety Features

Premium Automatic Safety Reverse

With its automatic safety function your garage door will stop and reverse automatically if obstructed going down or stop if obstructed going up.

Automatic Force Sensing

Equipped with automatic force sensing, with each operation the garage door opener monitors and adjusts the force needed to open your garage door.

Manual Release

In case of power failure you can simply activate the manual release to open your garage door.

*when compared to other available products ** conditions apply

Kit Contents



1 x Powerhead



2 x Three channel key ring minitransmitters E945M



Wireless Wall button E128M




Battery backup unit with quick connect socket E475M

SPECIFICATIONS

- 12V DC motor with thermal overload protection
- Input voltage: 240V AC
- Rated door area up to 25m²
- Drum rotations: 4.5
- Pulling force: 1300 N
- Minimum side room 45mm
- 433.30, 434.54, 433.92 MHz AM radio with Security+2.0 encrypted rolling code technology.
- Up to 64 memory registers
- Garage illumination: 12 premium ultrabright LEDs
- Noise Rating 1M: 59DB

OVERDRIVE[™]





Door Height: 5.5m, 5.0m, 4.5m, Door Width: 5.5m, 5.0m 4.5m

SPECIFICATIONS

- Maximum lifting under spring tension = 20 Kgs
- Suitable for steel spring balanced doors

DOOR OPENING AND CLOSING TIMES



23 seconds

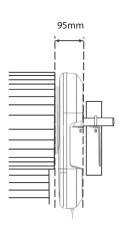


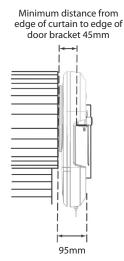
23 seconds

(based on a 2.3m high door)

TYPICAL INSTALLATION







OPTIONAL ACCESSORIES



Wall or visor mounted three channel transmitter E943M



Wall or visor mounted single channel transmitter E940M



Protector system safety beam sensors C77



Wireless keypad E840M

CHAMBERLAIN

The World's Largest Manufacturer of Garage Door Openers

Australia Phone: 1800 638 234 **Fax:** 1800 888 121 **Web:** gomerlin.com.au **New Zealand Phone:** 0800 653 667 **Fax:** 0800 653 663 **Web:** gomerlin.co.nz

[™] Trademark of The Chamberlain Group, Inc. ® Registered Trademark of the Chamberlain Group, Inc. ® 2014 The Chamberlain Group, Inc.

